This is the accepted manuscript of the article that appeared in final form in **International Journal of Environmental Management** 120 : 18-26 (2013), which has been published in final form at https://doi.org/10.1016/ j.jenvman.2013.01.032. © 2013 Elsevier under CC BY-NC-ND license (http://creativecommons.org/licenses/by-nc-nd/4.0/)

# Use of native species to improve carbon sequestration and contribute towards

solving the environmental problems of the timberlands in Biscay, northern Spain

Gloria RODRÍGUEZ-LOINAZ<sup>1\*</sup>, Ibone AMEZAGA<sup>1,2</sup>, Miren ONAINDIA<sup>1,3</sup>.

<sup>1</sup>Department of Plant Biology and Ecology. University of the Basque Country,

UPV/EHU P.O. Box 644. 48080 Bilbao, Spain;

<sup>2</sup> E-mail: ibone.amezaga@ehu.es; <sup>3</sup> E-mail: miren.onaindia@ehu.es;

\* Corresponding author; Fax: 34-94-6013500; Phone: 34 94 601 2559;

E-mail: gloria.rodriguez@ehu.es

Use of native species to improve carbon sequestration and contribute towards
 solving the environmental problems of the timberlands in Biscay, northern Spain

3

4 Abstract

5 The rapid transformation of natural forest areas into fast-growing exotic species 6 plantations, where the main objective is timber and pulp production, has lead to a 7 neglect of other services forests provide in many parts of the world. One example of 8 such a problem is the county of Biscay, where the management of these plantations has 9 negative impacts on the environment, creating the necessity to evaluate alternative tree 10 species for use in forestry. The actual crisis in the forest sector of the region could be an 11 opportunity to change to native species plantations that could help restore ecosystem 12 structure and function. However, forest managers of the region are using the current 13 interest on carbon sequestration by forest to persist with the "pine and eucalyptus 14 culture", arguing that these species provide a big C sequestration service. Moreover, 15 they are promoting the expansion of eucalyptus plantations to obtain biomass for the 16 pulp and paper industry and for bioenergy. The aim of this paper is to answer the 17 following questions: Is this argument used by the foresters well-founded? or, could the 18 use of native species in plantations improve the C sequestration service in Biscay while 19 avoiding the environmental problems the actual plantations cause?

To answer these questions we created three alternative future scenarios: a) the Services scenario, where there is a substitution of fast-growing exotic plantations by native broadleaf species plantations; b) the Biomass scenario, where there is a bet on eucalyptus plantations; and c) the Business as usual scenario. The changes in the C stock in living biomass in these scenarios have been simulated by a hybrid approach utilising inventories and models, and the period considered was 150 years. 26 Our results show that the substitution of existing exotic plantations by 27 plantations of native species has the greatest potential for increasing C sequestration. 28 Although short- and mid-term outcomes may differ, when the long-term (more than 50 29 years) is considered, the C stock in the living biomass in the Services scenario is the 30 greatest, accumulating 38% more C than the Business as usual scenario and 70% more 31 C than the Biomass scenario at the end of the study period. Thus, changing pine and 32 eucalyptus by native species in plantations, while solving some of the environmental 33 problems of the actual plantations, sequesters more C in the long-term. As C 34 sequestration initiatives only make sense if there is a good chance of long-term 35 persistence of the C stocks created, there is no C sequestration argument for the 36 foresters to continue with the actual policy of the use of fast-growing exotic species.

37

38 Keywords: C sequestration / forest ecosystem services / tree species selection / long39 term / CO2Fix.

### 40 **1. Introduction**

41 In recent decades, global climate change has focused attention on the carbon (C) 42 sequestration service of forestlands, largely due to the Kyoto Protocol stipulating that 43 forest C changes may be used to offset carbon emissions (Finkral and Evans, 2008; 44 Neilson et al., 2006), leading to an increasing worldwide interest in managing forests for 45 carbon sequestration (Woodbury et al., 2007). Several studies have found that growing 46 trees to sequester carbon could provide relatively low-cost net emission reductions for a 47 number of countries (Keleş and Başkent, 2007; Newell and Stavins, 2000). However, 48 many of these studies have largely neglected ecological limitations, trade-offs with other forest products and services or restrictions to implementation (Seidl et al., 2007). 49 50 The C sequestration service depends on how fast carbon is captured and transformed 51 into biomass by plants, how fast it is lost from the system, how large the stock is when 52 at near equilibrium and for how long the C is captured. The trade-offs between C 53 sequestration service and the provision of other ecosystem services appear when the 54 emphasis is mostly on the first of these four points, that is, the speed at which carbon can be removed from the atmosphere by plants (Diaz et al., 2009). Today, there is an 55 56 increasing international recognition that carbon projects should not compromise other 57 services, such as biodiversity protection (Canadell and Raupach, 2008; Diaz et al., 58 2009). In fact, the paradigm of sustainable forest management outlined by the 59 Ministerial Conference for the Protection of Forests in Europe (MCPFE, 1998, 2005, 60 2007) and the United Nations Forum on Forests (UNFF, 2007, 2011), whose main 61 objective is to promote the management, conservation and sustainable development of 62 forests, provides the framework for multipurpose forest management.

64 Forest ecosystems provide many goods and services such as timber production, 65 flood control, erosion control, water quality, biodiversity, wildlife habitat, carbon 66 sequestration and recreation (Burger, 2009; Costanza et al., 1997; Daily, 1997; Zhang et 67 al., 2007). This recognition of the importance of ecosystem services has increased social 68 and economic demands on both public and private forests, presenting a challenge for 69 21st-century foresters to manage forests simultaneously for wood, biodiversity, carbon 70 sequestration, energy, water quality, flood control, habitat, and recreation (Burger, 71 2009). In this context, other objectives beyond timber production and climate protection 72 through C sequestration may be considered important (Seidl et al., 2007). However, the 73 rapid transformation of natural forests into tree plantations, where economic 74 considerations have generally been used to determinate priorities (i.e., timber 75 production), has lead to a neglect of the other services forests provide.

76 In the county of Biscay, northern Iberian Peninsula, most of the timberlands 77 consist of exotic Pinus radiata and Eucalyptus globulus plantations, with the main 78 objectives of timber and pulp production. The production of timber on these plantations 79 is primarily based on the rotational clear-cutting of even-aged stands. Forest managers 80 have promoted these species due to their relatively simple management, high 81 production, short rotation periods, favourable market demand, and the development of a 82 "pine and eucalyptus culture" among forest managers. However, these monoculture 83 plantations of fast-growing evergreen species, together with the type of management 84 applied, give rise to environmental problems, including soil loss and compaction 85 (Merino and Edeso, 1999; Merino et al., 2004), nutrient loss (Merino et al., 2004), 86 surface water turbidity and supply (Garmendia et al., 2012; Leslie et al., 2012; Poore 87 and Fries, 1985; Rodríguez-Loinaz et al., 2011), and biodiversity loss (Amezaga and 88 Onaindia, 1997; Santos et al., 2006; Schoeneberger, 2009) that have created an

increasing social and political concern. Thus, lately the administration has been
promoting sustainable forest management by forest certification, and nowadays 27% of
the forest plantations in Biscay Province have a PEFC (Programme for the Endorsement
of Forest Certification) certification.

93 Due to the negative impacts that pine and eucalyptus monocultures have on the 94 environment, there is an urgent need to evaluate alternative tree species for use in 95 production forestry. Furthermore, for decades the success of the forest sector has been 96 based on increasing demand for forest-based products. Today, however, pine plantations 97 are not profitable due to globalisation and the reduction of the demand by the building 98 sector. The prices of pine wood have fallen by around 70% in the last decade (Eustat, 99 2012). This drop of wood prices has given rise to a crisis in the forest sector. The value 100 of forest production fell by 78% between 2005 and 2010 (Basque Government, 2011) 101 Thus, nowadays these plantations persist thanks to subsidies. The County Council of 102 Biscay subsidizes 40% of the cost of lots of the management actions in plantations, such 103 as the application of phytosanitary products the two first years after planting, the first 104 and second thinning, two fertilizations, biomass recollection, etc. Moreover, 75% of the 105 costs of construction of forest tracks and 30% of the cost of machinery are also 106 subsidized. However, these subsidies have not stopped the reduction by more than 55% 107 of the clear-cutting of pine plantations. As for eucalyptus, despite the drop of the price 108 by more than 25% in the last decade, the plantations are still profitable due to increasing 109 demand from the paper and pulp industry and the clear-cuttings have increased by more 110 than 65%.

111 This situation could be an opportunity to return to native broadleaf deciduous 112 species with long rotation periods, which can help restore ecosystem structure and 113 function, improving the ecological services provided. However, forest sector attitudes reflect a big resistance to change. In the last years, forest managers of the region have used the current interest on carbon sequestration by forest to persist with the "pine and eucalyptus culture", arguing that these species provide a big C sequestration service (see www.basoa.org). In fact, the actual intention of this sector is to expand eucalyptus plantations to all the areas suitable for this species, neglecting all the environmental problems these plantations cause, to obtain biomass for the pulp and paper industry and for bioenergy.

121 The aim of this paper is to answer the following questions: Is this argument used 122 by the foresters well-founded? or, could the use of native broadleaf deciduous species in 123 plantation improve the C sequestration service in Biscay while avoiding the 124 environmental problems the exotic species plantations cause? To answer this question, 125 three alternative scenarios have been established: a) the Services scenario, where there 126 is a substitution of the existing pine and eucalyptus plantations by native broadleaf species plantations; b) the Biomass scenario, where there is a bet on E. globulus 127 128 plantations; and c) the Business as usual scenario. The changes in the C stock in the 129 living biomass in these scenarios have been simulated by a hybrid approach utilising 130 inventories and models. The period considered was 150 years, as this period approaches 131 the production turn of the native species.

132

#### 133 **2. Methods**

134 *2.1. Study area* 

This study was carried out in the county of Biscay (area 2213 km<sup>2</sup>), located in the north of the Iberian Peninsula (43° 46′ to 42° 92′ N, 03° 45′ to 02° 40′ W) (Fig. 1). The region has a mountainous topography, except within the water-catchment of the Ibaizabal River, where Bilbao and other urban nuclei are present. Approximately 50% 139 of the region presents slopes greater than 30%, and the altitude varies from 0 to 1500 m 140 above sea level. The climate is temperate and humid, being regulated by the Cantabrian 141 Sea, which ensures uniformity in atmospheric variables. The principal characteristics of 142 this climate are its slight thermal oscillations (average temperature 12.5 °C), uniform 143 rainfall distribution throughout the year (average annual rainfall 1,200 mm), and a 144 relative lack of frost. The main primary forest types in Biscay are Cantabrian evergreen-145 oak forests (Ouercus ilex), mixed-oak forests (Ouercus robur), and beech forests (Fagus 146 sylvatica). These forests are the potential vegetation of approximately 80% of the 147 region, but today they only cover 13% of the area (NFI, 2006).

148

149 2.2. Scenarios used

Scenarios are widely used in land use planning, climate change analysis, conservation planning and, increasingly, in ecosystem service assessment (Swetnam 2011) because the use of scenarios that describe realistic potential future states can assist decision-making (Peterson et al., 2003).

In this study, three alternative scenarios were defined over a time horizon of 150
years: the Services, Biomass and Business as usual scenarios.

156 2.2.1. Services scenario

The Services scenario is based on the Triad zoning concept. Triad zoning refers to management at the landscape level for a different set of values in each zone while producing a complete set of values at the forest or landscape level (Montigny and MacLean, 2006). In this scenario, we assume that new land use policies will limit the expansion of pine and eucalyptus plantations in areas with large slopes (>30%) or with erosion risk due to the previously mentioned problems this type of plantation of fastgrowing species cause. In these areas, when the existing pine and eucalyptus plantations reach the end of their turn, the native species *Q. robur* and *F. sylvatica* are planted,
depending on the altitude, with *Q. robur* plantations established below 600 m and *F. sylvatica* above 600 m. In this scenario, the existing pine and eucalyptus plantations are
permitted to persist in areas of low slope and without erosion risk.

168 With this strategy, ecosystem services such as water flow regulation, erosion 169 control, biodiversity conservation and scenic beauty will be improved in the region and 170 the wood production service will be reduced.

171 2.2.2. Biomass scenario

172 The Biomass scenario was considered according to the interests of the forest sector of the province, that is, to bet on E. globulus to obtain biomass for the pulp and 173 174 paper industry and for bioenergy. Thus, we assume that E. globulus plantations will be 175 established in all the timberlands suitable for that specie when the existing pine 176 plantations reach the end of their turn. E. globulus, being a frost intolerant species, is 177 usually planted in the coastal zones and at low altitudes (Perez et al., 2006). In the study 178 area, these plantations can expand from the coast up to 15 km to the interior and below 179 600 m.

In this scenario, the wood production service will be improved in the region, but
other services, such as water flow control, erosion control and biodiversity conservation,
will be depleted.

183 2.2.3. Business as usual scenario

In addition to the two alternative scenarios presented above, a "do nothing" variant was simulated as a reference. In this scenario, we assume that when a plantation reaches the end of its turn and is harvested, the same specie is replanted, so it is assumed that the area covered by both species does not change.

In the three scenarios, some assumptions were accepted. The area covered by timberlands does not change within the studied period. Only the planted species change depending on the zone and the scenario. When a plantation is clear-cut, the area is replanted (with the same or different specie depending on the scenario) within a year. We ran all the scenarios over 150 year simulation periods.

194

195

#### 2.3. Simulation of C stock changes in living biomass

196 Detecting management-induced changes in national forest ecosystem carbon 197 balances requires a hybrid approach utilising inventories and models (Lindner et al., 198 2008). Changes in carbon stocks as a result of land use changes have usually been 199 investigated by means of book-keeping models (Stevens and van Wesernael, 2008). 200 These models construct time-dependent functions of carbon changes upon specific land use changes, which are combined with rates of land use changes. In this paper, forest 201 202 inventory data supplemented with data from intensive research sites and the CO2FIX V 203 3.1 model (Schelhaas et al., 2004) were used to estimate carbon stock changes in living 204 biomass in the three selected scenarios.

205 CO2FIX is a book-keeping model that simulates the stocks and fluxes of carbon 206 in forest biomass, soil and wood products at the stand level. In this paper, we focus on 207 the C stock changes in living biomass (above- and belowground). The biomass module 208 in CO2FIX V3.1 uses empirical relationships between the size of C pools and 209 merchantable wood volume or stand age derived from forest resource inventories and 210 other field measurements. Carbon stored in living biomass is estimated with a forest cohort model that allows competition, natural mortality, logging and mortality due to 211 212 logging damage. For each time step, living biomass is calculated as the balance between 213 the original biomass, plus biomass growth, minus the turnover of branches, foliage and roots, minus tree mortality due to senescence, minus harvest and minus mortality due to
logging. For further details on the CO2FIX model, see Masera et al. (2003) and
Schelhaas et al. (2004).

217 2.3.1. Data and model parameters

Forest inventory data were used to determinate the age of the plantations of the different species and to obtain the area covered by the plantations of each species and each age. These data, in combination with data on slope and soil erosion, were used to obtain the transition matrixes that represent the area of land undergoing each type of transition for each forest type for each time period and for each of the three considered scenarios.

224 To simulate the C stock change in living biomass, the CO2FIX model uses, as its main input, data on the stem volume growth  $(m^{3}ha^{-1}yr^{-1})$ ; stem wood density (to convert 225 226 stem volume to mass); the relative growth of the foliage, branches and roots to the growth of the stem biomass; and the intensity and time of the thinnings. In this study, 227 228 yield tables and stem wood density obtained from plantations of the northern Iberian 229 Peninsula (CPF, 2004; Madrigal et al., 1999) and relative growths of the foliage, 230 branches and roots obtained from the study region (Montero et al., 2005) were used. We 231 used the management regimens (the intensity and time of the thinnings and the rotation 232 periods) commonly used for the selected species in this region (Table 1).

In this work, a constant climate and no natural disturbances were assumed. Excluding these sources of variability allowed us to isolate forest management effects on C stocks in living biomass and to explore the relative differences among the scenarios (Nunery and Keeton, 2010)

#### **3. Results**

238 *3.1. Land use distribution in the reference year, 2006* 

239 In 2006, the timberland cover was 103695 ha, of which 74714 ha (72%) comprised P. radiata plantations, 3125 ha (3%) comprised Pinus nigra plantations, 240 241 5095 ha (5%) comprised Pinus pinaster plantations, 12611 ha (12%) comprised 242 Eucalyptus (mainly *E. globulus*) plantations and 8150 ha (8%) comprised other 243 plantations (Fig. 2a). As explained in the methodology section, in this study, only the 244 plantations of pine and eucalyptus, which represent 92% (95545 ha) of the timberland, 245 were considered. In 2006, 32% of the P. radiata plantations were in a young state, 22% 246 were in the middle of the rotation period, and 46% were at the end of the rotation period. The percentages of the P. nigra, P. pinaster and E. globulus plantations were 247 248 52-25-23%, 24-21-55% and 29-60-11%, respectively.

249

### 250 *3.2. Land use changes in the different scenarios*

In the Business as usual scenario, the area covered by the different species plantations is assumed not to change. In the other two scenarios, the accounted changes were the following.

254 3.2.1. Services scenario

In the Services scenario, when all the pine and eucalyptus plantations in areas of high slope or with problems of erosion have been replaced by native species plantations, the final land uses are 52246 ha (54% of the timberland considered) of *Q. robur* plantations, 1692 ha (1.8% of the timberland considered) of *F. sylvatica* plantations, 32537 ha (43% of the area in 2006) of *P. radiata* plantations, 1420 ha (45% of the area in 2006) of *P. nigra* plantations, 2267 ha (45% of the area in 2006) of *P. pinaster* plantations and 5407 ha (43% of the area in 2006) of *E. globulus* plantations. Most of the new *Q. robur* plantations came from previous *P. radiata* (78%) and *E. globulus*(14%) plantations, while most of the new *F. sylvatica* plantations came from previous *P. radiata* (67%) and *P. nigra* (29%) plantations.

These changes are gradual, and they happen as the different plantations come to the end of their turn. The last species replacement happened in 2066, when the last plantations of *P. nigra*, located in areas of high slope or with erosion problems, came to the end of their turn (Fig. 2b).

269 3.2.2. Biomass scenario

In the Biomass scenario, when all the sites of the pine plantations suitable for eucalyptus are replaced by the latter, the final land uses are 50505 ha (400% of the area in 2006) of *E. globulus* plantations, 39900 ha (53% of the area in 2006) of *P. radiata* plantations, 2000 ha (64% of the area in 2006) of *P. nigra* plantations and 1960 ha (32% of the area in 2006) of *P. pinaster* plantations. Most (90%) of the new *E. globulus* plantations came from previous *P. radiata* plantations.

As in the Services scenario, these changes happen gradually, as the pine plantations located in areas suitable for *E. globulus* come to the end of their turn and are completed by 2066 (Fig. 2c).

279

### 280 *3.3. C stock changes in living biomass*

The total C stock in the living biomass in the plantations in the reference year is 4.1\*10<sup>6</sup> tC, with a mean stock of 45.4 tC/ha for *P. radiata*, 45.4 tC/ha for *P. nigra*, 40.1 tC/ha for *P. pinaster* and 31.4 tC/ha for *E. globulus*. In the three studied scenarios, the total amount of C in the living biomass increases in the first 10 years up to approximately 6.4 tC\*10<sup>6</sup>. Then, the C stock decreases dramatically because much of the *P. radiata* plantations reach the end of their rotation period and are cut. After 2016,
the evolution of the C stock in the three scenarios is quite different (Fig. 3).

In the Services scenario, the minimum C stock in the living biomass  $(2.3*10^6 \text{ tC})$ 288 289 is found in 2030, when most of the P. radiata plantations located in areas with steep 290 slopes or with erosion problems are replaced by Q. robur or F. sylvatica plantations. 291 From that year, the C stock in the Services scenario increases gradually, rising to  $7.5*10^{6}$  tC at the end of the study period (2156 year). In the Business as usual scenario, 292 293 the C stock in the living biomass shows a large fluctuation during the period studied, with maximum and minimum C stocks of  $6.6*10^{6}$ - $6.3*10^{6}$  tC and  $2.4*10^{6}$ - $2.6*10^{6}$  tC, 294 295 respectively. Finally, in the Biomass scenario, the C stock in the living biomass also 296 shows fluctuations, but they are smaller than in the Business as usual scenario, with maximum and minimum C stocks of  $5.1*10^{6}-4.5*10^{6}$  tC and  $1.9*10^{6}-2.3*10^{6}$  tC. 297 298 respectively.

299 The comparison of the three scenarios in different time periods produced 300 interesting results. In the short- (0-25 years) and mid-term (25-50 years), the total 301 amount of C stocked in the living biomass was lower in the Services scenario than in the 302 other two scenarios (Table 2, Figs. 4a and b), being 4% and 7% smaller in the short-303 term and 21% and 7% in the mid-term than in the Business and usual and Biomass 304 scenarios, respectively. However, in the long-term (more than 50 years), the opposite is 305 true. In the Services scenario, the C stock in the living biomass is greater than in the 306 other two studied scenarios, with the former accumulating 38% and 70% more C than 307 the Business and usual and Biomass scenarios, respectively, at the end of the study 308 period (110-150 years). When the Business and usual and Biomass scenarios were 309 compared, the C stock in the short-term was 3% greater in the latter, and in the mid- and 310 long-term, it was 18% greater in the former (Table 2, Fig. 4c).

### 311 **4. Discussion**

312 Forest management decisions, such as species selection, impact the C budget of 313 forested landscapes (Neilson et al., 2006; Kurz et al., 2002; Vallet et al., 2009) in the 314 short-, mid- and long-term as well as the provision of other services, such as water 315 supply and soil protection (Guo et al., 2001). Although other ecosystem services are not 316 analyzed in depth here, it is assumed that water flow control, erosion control, 317 biodiversity conservation and scenic beauty will be improved in the Services scenario 318 and depleted in the Biomass scenario. These assumptions are made based on different 319 reasons. The main problem of the pine and eucalyptus plantations is the impacts they 320 have on the soils during the clear-cutting operations and the soil preparation activities 321 before planting. In these events the top layer of the soil is removed and is left without 322 vegetation, giving rise to important loses of soil, as well as river water turbidity 323 problems. In the years after the mechanised preparation for planting, erosion above 200 324 t/ha/yr have been measured (Edeso et al, 1997). In the Services scenario, although the 325 plantations could be managed in the same way, these events would happen every 120 or 326 150 years and not every 13 or 35 years as it is the case for eucalyptus and pine 327 plantations, respectively. Furthermore, planting activities, due to the machinery used, 328 give rise to soil compaction. This fact, together with the hydrophobic characteristics of 329 pine and eucalyptus leaves (De Blas et al., 2010; Thwaites et al., 2006), reduces the 330 water flow control capacity of these areas. As for biodiversity conservation, these 331 periodic clear-cuttings are important recurrent perturbations that are known to increase 332 the presence of generalist species to the detriment of specialist species (Lauga-Reyrel 333 and Deconchat. 1999; Onaindia et al., 2004). Besides, the perennial nature of these 334 species does not allow the presence of the native forest specialist plant species (sensu 335 Rodríguez-Loinaz et al., 2012) that need the spring light to flower (Amezaga and

Onaindia, 1997). Finally, the increment of the native species plantations in the Services
scenario would create a landscape more diverse that would also improve the scenic
beauty of the area.

339 In relation to C sequestration, results have shown that species selection can 340 make a large difference not only in the previous mentioned services but also in future 341 carbon stocks in living biomass, as has been noted in other studies (Garcia-Gonzalo et 342 al., 2007; Seidl et al., 2007), and that the substitution of existing exotic plantations by 343 plantations of native species in this region has the greatest potential for increasing 344 carbon sequestration. Although the short- and mid-term outcomes may differ, when the 345 long-term (more than 50 years) is considered in the Services scenario, the C stock in the 346 living biomass is greater than in the other two studied scenarios, with the Services 347 scenario accumulating 38% more C than the Business as usual scenario and 70% more 348 C than the Biomass scenario at the end of the study period (110-150 years). Thus, our 349 data indicate that changing pine and eucalyptus plantations to native species plantations 350 sequesters more C in the living biomass in the long-term while improving ecosystem 351 services such as biodiversity conservation, water flow regulation and soil protection.

352 Climate change mitigation depends much more strongly on the amount and 353 permanence of carbon in the biosphere than on the velocity of its capture (Thomas et al., 354 2007). Some authors (Cannell, 1996; Redondo-Breñes, 2007) have noted that fast-355 growing plantations would accumulate carbon more rapidly than slow-growing forests 356 up to the time of harvest, but for long-term storage, slow-growing forests would be 357 preferable because they have higher time-averaged carbon stocks. Their results are 358 consistent with those obtained in this study and in studies performed in other regions 359 (Diaz et al., 2009). Our results show that a shift towards faster-growing species, such as 360 E. globulus, not only does not increase C sequestration when accounting is restricted to

tree living biomass, but also that the amount of C sequestered is reduced after 45 years.
Thus, the argument for C sequestration cannot be used to persist with the "pine and eucalyptus culture" of the foresters in Biscay, as carbon sequestration initiatives only
make sense if there is a good chance of long-term persistence of the carbon stocks being created (Diaz et al., 2009; Kirschbaum, 2006; Schulze, 2006).

366 Would the Services scenario be economically viable? Although in the Services 367 scenario the main environmental problem in timberlands of Biscay would be reduced 368 and the C sequestration service would be improved, the important provision service, i.e. wood production, would be reduced due to the slower growth of Q. robur and F. 369 370 sylvatica. As nowadays the wood production is the only service that brings returns to 371 the foresters, this reduction of timber production could be a problem for the 372 establishment of this Service scenario. Hence, an economic viability study of the 373 Services scenario would be necessary. Nevertheless, on one hand, we have to take into 374 account that the production of native species could be supported by the fact that: i) the 375 prices of oak and beech wood are higher than those of the pine and eucalyptus woods 376 (Astrain, 2012); ii) although currently there is not a carbon market as such in Europe, it 377 could be a source of income in a future; and finally iii) as these native broadleaf 378 deciduous species plantations contribute to solve environmental problems that the pine 379 and eucalyptus plantations cause, the money currently used to subsidize pine and 380 eucalyptus plantations could be used to pay for the ecosystem services the native 381 species plantations provide, adding another source of income to the foresters. On the 382 other hand, we do not need to forget that the reduction of this service would happen 383 only in areas where the fast-growing species is replaced by a slow-growing species. In 384 the rest of the timberland, pine and eucalyptus plantations would persist and would

supply in the short- and mid-term the wood demand of the paper and pulp industry andthe construction sector of the region.

387

# 388 4.1. Omitted deposits

389 When evaluating the net carbon balance of forest management activities, it is a 390 good practice to include or to justify the exclusion of the main forest carbon stocks 391 (IPCC, 2003), as is the case in this study. Forest ecosystems include five carbon storage 392 pools: living trees, down dead woods, understory vegetation, forest floor, and soil (Hu 393 et al., 2008; Woodbury et al., 2007). In this study, we focused on the carbon 394 sequestration in living trees, although the C sequestered in other pools (e.g., soil) can 395 also be high. Although the majority of carbon in the terrestrial pool is stored below 396 ground in soils (Houghton, 2003; Janzen, 2004; Lal, 2005), the carbon flux in living 397 trees is responsible for the largest carbon sequestration among the five forest carbon 398 pools, which could account for 79-90% of the total carbon sequestration in forest 399 ecosystems (Balboa-Murias et al., 2006; Hu and Wang, 2008; Liu et al., 2006). 400 Furthermore, C storage modelling in the soil entails large uncertainties. For these two 401 reasons, C in the soil has not been included in this study. Nevertheless, we expect the 402 differences among scenarios to be even greater with the inclusion of the soil C because 403 when land use changes take place, the major C stock changes in the soil occur in the top 404 layer. Data obtained from more than 600 studies in the studied region show that the 405 mean C stock in the first 30 cm of soil in eucalyptus plantations, *P. radiata* plantations 406 and *O. robur* forests were 62, 77 and 84 tC/ha, respectively (unpublished data).

407 In this study, understory and herbaceous layers were ignored because C 408 estimates could not be generated for this portion of the studied forest ecosystems. In 409 addition, the C contained in these understory components is often ignored in biomass estimates due to the low carbon content of this compartment in forests (Birdsey, 1992;
Woodbury et al., 2007; Zhang et al., 2007). The same happens with the carbon stock in
dead organic matter. Although this pool is subjected to change in the different scenarios,
its changes were not estimated due to the unavailability of data and the lower change
rate relative to living tree biomass (Chen et al., 2009).

To sum up, this work is not comprehensive in its account of all the processes in the C cycle that are at work in the forest. However, it represents a first step towards integrating C sequestration and the provision of other services in forest management plans.

419

### 420 *4.2. Uncertainty in the projections*

421 It is difficult to make accurate estimates of forest biomass or carbon stocks 422 because there are many uncertainties. In this study, the CO2Fix model was used to 423 simulate the C dynamics in the living tree biomass of timberland in Biscay. The 424 uncertainties associated with this approach arise mainly from three sources: (i) the 425 precision of the input data, (ii) the natural variation that exists among stands across a 426 large area, and (iii) simplifications in the model design. With regard to (i), Nabuurs et 427 al. (2008) showed that the parameters of the stems, as net annual increment data, have 428 by far the highest influence on the outcome. In this study, yield tables and wood 429 densities for the different species have been obtained from forest inventories and other 430 field measurements of the study region, where long-term measurement series in 431 permanent plots have been made. This method is generally considered to be highly 432 reliable (Nabuurs et al., 2008). Nabuurs et al. also noted that generally there are fewer 433 data for the other tree organs, creating a rather large overall uncertainty. To reduce this 434 problem, in this study the relative growths of the foliage, branches and roots at the 435 different ages for all the species obtained from the study region were used (Montero et436 al., 2005).

437 In regard to (ii), natural variability is not captured by CO2FIX, which can be a problem when a study is restricted to a stand at a specific place. However, in a study 438 439 that takes place at the landscape scale, this factor has less relevance because spatial 440 variability is captured in the forest inventories used to obtain the yield tables. To verify 441 the accuracy of the results obtained with CO2FIX, we compared the modelled C stock 442 in the living trees for the starting year with the C content in living trees obtained from the inventory data of that year (Loaiza et al., 2010). The modelled C stock was  $4.1*10^6$ 443 tC and that obtained from the inventory data was  $4.5*10^6$  tC; thus, the difference 444 445 between modelled and real stocks was less than 10%.

446 In relation to the simplicity of the model design, i.e., (iii), it is true that 447 stochastic events such as C losses caused by storms and fires and the effects of climate 448 change are not captured by the model. Warming due to climate change has been 449 projected to have complex effects on forest growth, harvest, and disturbance (IPCC, 2007); however, due to the inability of the model to simulate these effects and the lack 450 451 of data to use a process model, a constant climate and no natural disturbances were 452 assumed in this study. Nevertheless, incorporating the effects of climate change was not 453 within the scope of our study.

Hence, our results are to be considered as preliminary indications under stable environmental conditions and without risk. While we recognise the uncertainty inherent to this approach, it is consistent with previous modelling work that also focused on the relative differences among forest management trajectories (Eriksson et al., 2007; Nunery and Keeton, 2010; Seidl et al., 2007).

### 460 **5.** Conclusions

461 Despite the abovementioned limitations of the study, it can be concluded that 462 considering the negative economic situation of the forest sector in Biscay, there is now 463 an interesting opportunity for a change in forestry management. Our results have shown 464 that the replacement of fast-growing species in unsuitable sites, i.e. erosion risk areas by 465 native broadleaf deciduous species such as *Q. robur* and *F. sylvatica*, would sequester 466 more C in the living biomass, while reducing the environmental problems created by 467 these plantations satisfying public demands. Thus, there is no C sequestration argument 468 for the foresters to continue with the actual policy of the use of fast-growing exotic 469 species in plantations. Nevertheless, as the use of native species would reduce the wood 470 production, that is nowadays the only service that brings returns to the foresters, there is 471 a need for an economic viability study of this management strategy, which may need to 472 be supported by the administration, for example through the payment for ecosystem 473 services.

# 474 **6. Acknowledgments**

We gratefully acknowledge financial support the Department of Universities,
Research and Education of the Basque Government, the UNESCO Chair of the
University of the Basque Country and the Basque Government and the Department of
Environment of the Basque Government (Millennium Ecosystem Assessment of the
Basque Country Project).

### 480 **7. References**

- 481 Amezaga, I., Onaindia, M., 1997. The effect of evergreen and deciduous coniferous
  482 plantations on the field layer and seed bank of native woodlands. Ecography 20,
  483 308-318.
- 484 Astrain, T., 2012. Mercado de la madera. Navarra Forestal 30, 34-35.
- Balboa-Murias, M-A., Rojo, A., Álvarez, J.G., Merino, A., 2006. Carbon and nutrient
  stocks in mature *Quercus robur* L. stands in NW Spain Ann. For. Sci. 63, 557565.
- 488 Basque Government, 2011. Advance of the agricultural sector accounts of Biscay.
  489 Available from: http://www.nasdap.ejgv.euskadi.net/r50-
- 490 774/es/contenidos/estadistica/4729/es\_2659/adjuntos/avance\_bizkaia\_2011.pdf
- 491 Birdsey, R.A., 1992. Carbon storage and accumulation in the United States forest
  492 ecosystems. USDA Forest Service General Technical Report. WO-59.
- Burger, J.A., 2009. Management effects on growth, production and sustainability of
  managed forest ecosystems: Past trends and future directions. For. Ecol. Manage.
  258, 2335–2346.
- 496 Canadell, J G , Raupach, M R., 2008. Managing forests for climate change mitigation.
  497 Science 320, 1456-1457.
- 498 Cannell, M., 1996. Forests as carbon sinks mitigating the greenhouse effect.
  499 Commonwealth. For. Rev. 75, 92–99.
- 500 Centre de la Propietat Forestal, 2004. Annexe Indicadors dendrométrics. In: Manual de
- 501 redacción de plans tècnics de gestió i millota forestal (PTGMF) i plans simples de
- 502 gestió forestal (PSGF). Instruccions de redacció i l'inventari forestal. Generalitat
- 503 de Catalunya, Departament de Medi Ambient i Habitatge, Centre de la Propietat
- 504 Forestal. Barcelona, España. pp 211-314..

- 505 Chen, X., Zhang, X., Zhang, Y., Wan, C., 2009. Carbon sequestration potential of the
  506 stands under the Grain for Green Program in Yunnan Province, China. For. Ecol.
  507 Manage. 258, 199–206.
- 508 Costanza, R., D'Arge, R., De Groot, R., Farber, S., Grasso, M., Hannon, B., Limburg,
- 509 K., Naeem, S., O'Neill, R.V., Paruelo, J., Raskin, R.G., Sutton, P., Van Den Belt,
- 510 M., 1997. The value of the world's ecosystem services and natural capital. Nature
  511 387, 253-260.
- 512 Daily, G., 1997. Nature's services: societal dependence on natural ecosystems, Island
  513 Press, Washington DC , Estados Unidos.
- 514 De Blas, E., Rodríguez-Alleres, M., Almendros, G., 2010. Speciation of lipid and humic
  515 fractions in soils under pine and eucalyptus forest in northwest Spain and its effect
  516 on water repellency. Geoderma 155, 242-248
- 517 Díaz, S., Hector, A., Wardle, D.A., 2009. Biodiversity in forest carbon sequestration
  518 initiatives: not just a side benefit. Curr. Opin. Environ. Sustain. 1, 55-60.
- 519 Edeso, J.M., Marauri, P., Merino, A. y González M.J., 1997. Determinación de la tasa
  520 de erosión hídrica en función del manejo forestal: la cuenca del río Santa Lucía
  521 (Gipuzkoa). Lurralde 20, 67-104.
- 522 Eriksson, E., Gillespie, A.R., Gustavsson, L., Langvall, O., Olsson, M., Sathre, R.,
  523 Stendahl, J., 2007. Integrated carbon analysis of forest management practices and
  524 wood substitution. Can. J. For. Res. 37, 671–681.
- 525 Eustat. Basque Statistical Institute, 2012. Basque statistical yearbook. Available from:
  526 http://www.eustat.es/document/datos/Anuario/Anuario\_Estadistico\_Vasco\_2012/e
  527 s/index.asp#/1/
- Finkral, A.J., Evans, A.M., 2008. The effects of a thinning treatment on carbon stocks in
  a northern Arizona ponderosa pine forest. For. Ecol. Manage. 255, 2743–2750.

530	Garcia-Gonzalo, J., Peltola, H., Zubizarreta, A., Kellomäki, S., 2007. Impacts of forest
531	landscape structure and management on timber production and carbon stocks in
532	the boreal forest ecosystem under changing climate. For. Ecol. Manage. 241, 243-
533	257.

- Garmendia, E., Mariel, P., Tamayo, I., Aizpuru, I., Zabaleta, A., 2012. Assessing the
  effect of alternative land uses in the provision of water resources: Evidence and
  policy implications from southern Europe. Land Use and Policy 29, 761-770.
- Guo, Z., Xiao, X., Gan, Y., Zheng, Y., 2001. Ecosystem functions, services and their
  values a case study in Xingshan County of China. Ecol. Econ. 38, 141–154.
- Houghton, R. A., 2003. Why are estimates of the terrestrial carbon balance so different?
  Glob. Change Biol. 9, 500–509.
- Hu, H., Wang, G.G., 2008. Changes in forest biomass carbon storage in the South
  Carolina Piedmont between 1936 and 2005. For. Ecol. Manage. 255, 1400-1408.
- 543 Intergovernmental Panel on Climate Change (IPCC), 2003. In: Penmam, J., Gytarsky,
- 544 M., Hiraishi, T., Krug, T., Kruger, D., Pipatti, R., Buendia, L., Miwa, K., Ngara,
- 545 T., Tanabe, K., Wagner, F. (Eds.), Good Practice Guidance for Land Use, Land-
- 546 Use Change and Forestry. Institute for Global Environmental Strategies (IGES),
- 547 Cambridge University Press, Cambridge, UK.
- 548 Intergovernmental Panel on Climate Change (IPCC), 2007. Summary for Policymakers.
- 549 In: Parry, M.L., Canziani, O.F., Palutikof, J.P., van der Linden, P.J., Hanson, C.E.
- (Eds.), Working Group II Report: "Impacts, Adaptation and Vulnerability".
  Cambridge University Press, Cambridge, UK.
- Janzen, H., 2004. Carbon cycling in earth systems: a soil science perspective. Agric.
  Ecosyst. Environ. 104, 399–417.

- Keleş, S., Başkent, E.Z., 2007. Modelling and Analyzing Timber Production and
  Carbon Sequestration Values of Forest Ecosystems: A Case Study. Polish J. of
  Environ. Stud. 16, 473-479.
- Kurz, W.A., Apps, M., Banfield, E., Stinson, G., 2002. Forest carbon accounting at the
  operational scale. For. Chron. 78, 672–679.
- Kirschbaum, M.U.F., 2006. Temporary carbon sequestration cannot prevent climate
  change. Mitig. Adapt. Strateg. Glob. Chang. 11, 1151–1164.
- 561 Lal, R., 2005. Forest soils and carbon sequestration. For. Ecol. Manage. 220, 242–258
- Lauga-Reyrel, F., Deconchat. M., 1999. Diversity within the Collembola community in
   fragmented coppice forests in south-western France. Eur. J. Soil Biol. 35. 177-187.
- Leslie, A.D., Mencuccini, M., Perks. M., 2012. The potential for Eucalyptus as a wood
  fuel in the UK. Appl. Energy 89, 176–182.
- 566 Lindner, M., Green, T., Woodall, W.C., Perry, C.H., Nabuurs, G.J., Sanz, M.J., 2008.
- 567 Impacts of forest ecosystem management on greenhouse gas budgets. For. Ecol.
  568 Manage. 256, 191–193
- Liu, J., Liu, S., Loveland, T.R., 2006. Temporal evolution of carbon budgets of the
  Appalachian forests in the U.S. from 1972 to 2000. For. Ecol. Manage. 222, 191–
  201.
- Loaiza, J.C., Rodríguez, J.A., Ramírez, M.V., de Jesús, A., 2010. Estimation of biomass
  and carbon stocks in plants, soil and forest floor in different tropical forests. For.
  Ecol. Manage. 260, 1906–1913.
- 575 Madrigal, A., Álvarez, J.G., Rodríguez, R., Rojo, A., 1999. Tablas de producción para
  576 los montes españoles, Eds. Fundación Conde del Valle de Salazar, Madrid, Spain.
- 577 Masera, O., Garza-Caligaris, J.F., Kanninen, M., Karjalainen, T., Liski, J., Nabuurs,
- 578 G.J., Pussinen, A., de Jong, B.J., 2003. Modelling carbon sequestration in

- afforestation, agroforestry and forest management projects: the CO2FIX V.2
  approach. Ecol. Model. 164, 177-199.
- MCPFE, 1998. Proceedings of the Third Ministerial Conference on Protection of the
   Forests in Europe. General Declaration and Resolutions Adopted, Ministry of
   Agriculture, Rural Development, and Fisheries, Lisbon, Portugal.
- 584 MCPFE, 2005. Sustainable Forest Management and the Ecosystem Approach: Outcome
- 585 of the MCPFE and EfE/PEBLDS ad hoc Working Group on Development of the

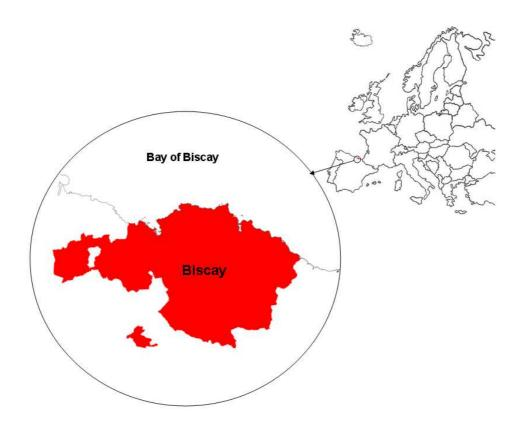
Pan-European Understanding of the linkage between the Ecosystem Approach and

- 587 Sustainable Forest Management. Ministerial Conference on the Protection of 588 Forests in Europe,Laison Unit Warsaw, Warszawa, Poland
- 589 MCPFE, 2007. Proceedings of the Fifth Ministerial Conference on Protection of the
  590 Forests in Europe, Warsaw, Poland.
- Merino, A., Edeso, J.M., 1999. Soil fertility rehabilitation in young Pinus radiata D.
  Don. plantations from northern Spain after intensive site preparation. For. Ecol.
  Manage. 116, 83-91.
- Merino, A., Fernández-López, A., Solla-Gullón, F., Edeso, J.M., 2004. Soil changes and
  tree growth in intensively managed Pinus radiata in northern Spain. For. Ecol.
  Manage. 196, 393-404.
- Montero, G., Ruiz-Peinado, R., Muñoz, M., 2005. Monografías INIA: Serie Tierras
  forestalesal 13. Producción de biomasa y fijación de CO2 por los bosques
  españoles. Ed. Instituto Nacional de Investigación y Tecnología Agraria y
  Alimentaria (INIA) y Ministerio de Educación y Ciencia, Madrid, Spain.
- 601 Montigny, M.L., MacLean, D.A., 2006. Triad forest management: scenario analysis of
- 602 forest zoning effects on timber and non-timber values in New Brunswick, Canada. For.
- 603 Chron. 82, 496–511.

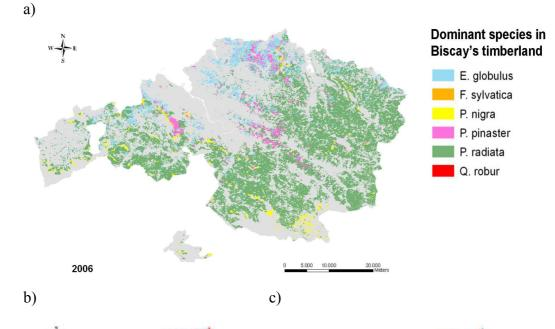
- Nabuurs, G.J., van Putten, B., Knippers, T.S., Mohren, G.M.J., 2008. Comparison of
  uncertainties in carbon sequestration estimates for a tropical and a temperate
  forest. For. Ecol. Manage. 256 (2008) 237–245
- 607 National Forestry Inventory, 2006. Department of Environment. Basque Government.
- 608 Neilson, E.T., MacLean, D.A., Arp, P.A., Meng, F.-R., Bourque, C.P-A., Bhatti, J.S.,
- 609 2006. Modeling carbon sequestration with CO2Fix and a timber supply model for
  610 use in forest management planning. Can. J. Soil Sci. 86, 219-233.
- Newell, R.G., Stavins, R.N., 2000. Climate change and forest sinks: factors affecting the
  cost of carbon sequestration. J. Environ. Econ. Manage. 40, 211–235.
- Nunery, J.S., Keeton, W.S., 2010. Forest carbon storage in the northeaster United
  States: Net effects of harvesting frequency, post-harvest retention, and wood
  products. For. Ecol. Manage. 259, 1363-1375.
- Onaindia, M., Dominguez, I., Albizu, I., Garbisu, C., Amezaga. I., 2004. Vegetation
  diversity and vertical structure as indicators of forest disturbance. For. Ecol.
  Manage. 195, 341-354.
- 619 Pérez, S., Renedo, C.J., Ortiz, A., Mañana, M., Silió, D., 2006. Energy evaluation of the
- 620 *Eucalyptus globulus* and the *Eucalyptus nitens* in the north of Spain (Cantabria).
- 621 Thermochim. Acta 451, 57–64.
- Peterson, G.D., Cumming, G.S., Carpenter, S.R., 2003. Scenario planning: a tool for
  conservation in an uncertain world. Conserv. Biol. 17, 358-366.
- Poore, M.E.D., Fries, C., 1985. The ecological effects of eucalyptus. FAO forestry
  paper 59, FAO, Rome.
- Redondo-Brenes, A., 2007. Growth, carbon sequestration, and management of native
  tree plantations in humid regions of Costa Rica. New For. 34, 253-268.

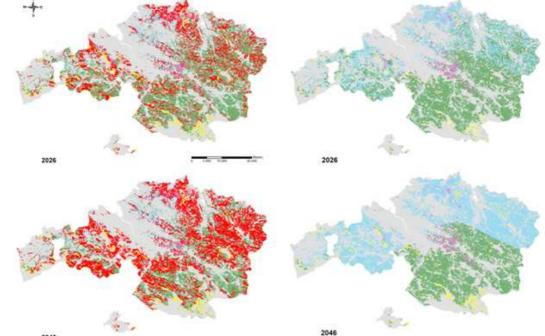
- Rodríguez-Loinaz, G., Amezaga, I., Onaindia, M., 2011. Efficacy of management
  policies on protection and recovery of natural ecosystems in the Urdaibai
  Biosphere Reserve. Nat. Areas J. 31, 358-367.
- Rodríguez-Loinaz, G., Amezaga, I., Onaindia, M., 2012. Does forest fragmentation
  affect the same way all growth-forms? J. Environ. Manage. 94, 125-131.
- Santos, T., Telleria, J.L., Diaz, M., Carbonell, R., 2006. Evaluating the benefits of CAP
  reforms: can afforestations restore bird diversity in Mediterranean Spain?. Basic
  Appl. Ecol. 7, 483-495.
- Schelhaas, M.J., van Esch, P.W., Groen, T.A., de Jong, B.H.J., Kanninen, M., Liski, J.,
  Masera, O., Mohren, G.M.J., Nabuurs, G.J., Palosuo, T., Pedroni, L., Vallejo,
  A., Vilen, T., 2004. CO2FIX V 3.1 A modelling framework for quantifying
  carbon sequestration in forest ecosystems. ALTERRA report 1068, Wageningen,
  Netherlands.
- 641 Schoeneberger, M.M., 2009. Agroforestry: working trees for sequestering carbon on
  642 agricultural lands. Agroforest Syst. 75, 27-37.
- 643 Schulze,E.D., 2006. Biological control of the terrestrial carbon sink. Biogeosciences 3,
  644 147–166.
- Seidl, R., Rammer, W., Ja<sup>°</sup>ger, D., Currie, W.S., Lexer, M.J., 2007. Assessing trade-offs
  between carbon sequestration and timber production within a framework of multipurpose forestry in Austria. For. Ecol. Manage. 248, 64–79.
- 648 Stevens, A., van Wesemael, B., 2008. Soil organic carbon stock in the Belgian
  649 Ardennes as affected by afforestation and deforestation from 1868 to 2005. For.
  650 Ecol. Manage. 1527–1539.
- 651 Swetnam, R.D., Fisher, B., Mbilinyi, B.P., Munishi, P.K.T., Willcock, S., Ricketts, T.,
- 652 Mwakalila, S., Balmford, A., Burgess, N.D., Marshall, A.R., Lewis, S.L., 2011.

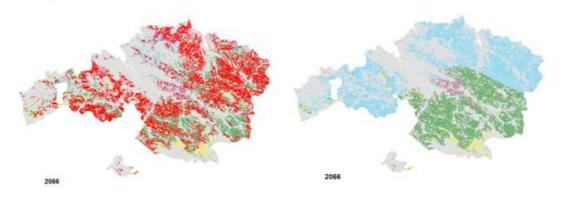
- Mapping socio-economic scenarios of land cover change: A GIS method to enable
  ecosystem service modelling. J. Environ. Manage. 92, 563-574.
- Thomasa, S.C., Malczewskia, G., Saprunoff, M., 2007. Assessing the potential of native
  tree species for carbon sequestration forestry in Northeast China. J. Environ.
  Manage. 85, 663–671.
- Thwaites, L.A., de Rooij, G.H., Salzman, S., Allinson, G., Stagnitti, F., Carr, R.,
  Versace, V., Struck, S., March. T., 2006. Near-surface distributions of soil water
  and water repellency under three effluent irrigation schemes in a blue gum
- 661 (Eucalyptus globulus) plantation. Agric. Water Manage. 86, 212-219.
- 662 UNFF, 2007. Report of the United Nations Forum on Forests Seventh Session. United
  663 Nations, New York, United States.
- 664 UNFF, 2011. Report of the United Nations Forum on Forests Ninth Session. United
  665 Nations, New York, United States.
- Vallet, P., Meredieu, C., Seynave, I., Bélouard, T., Dhote, J.F., 2009. Species
  substitution for carbon storage: Sessile oak versus Corsican pine in France as a
  case study. For. Ecol. Manage. 257, 1314–1323.
- Woodbury, P.B., Smith, J.E., Heath, L.S., 2007. Carbon sequestration in the U.S. forest
  sector from 1990 to 2010. For. Ecol. Manage. 241, 14-27.
- 671 Zhang, J., Ge, Y., Chang, J., Jiang, B., Jiang, H., Peng, C., Zhu, J., Yuan, W., Qi, L.,
- 672 Yu. S., 2007. Carbon storage by ecological service forests in Zhejiang Province,
- 673 subtropical China. For. Ecol. Manage. 245, 64-75.

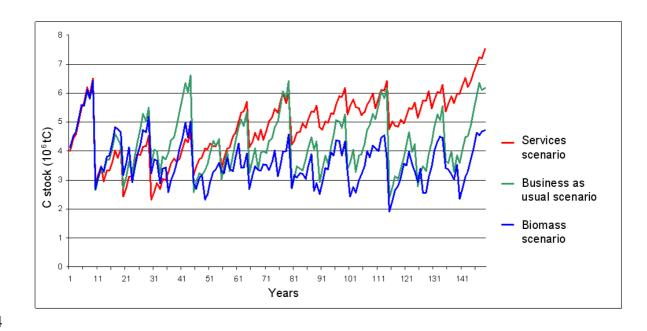


- 677 Figure 2: Timberland distribution in the reference year (2006) (a) and its changes along the study period
- 678 for the Services scenario (b) and the Biomass scenario (c).









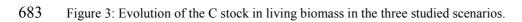


Figure 4: Evolution of the differences in the C stock in living biomass between the studied scenarios: a)
Services Vs. Business as usual; b) Services Vs. Biomass; c) Biomass Vs. Business as usual.



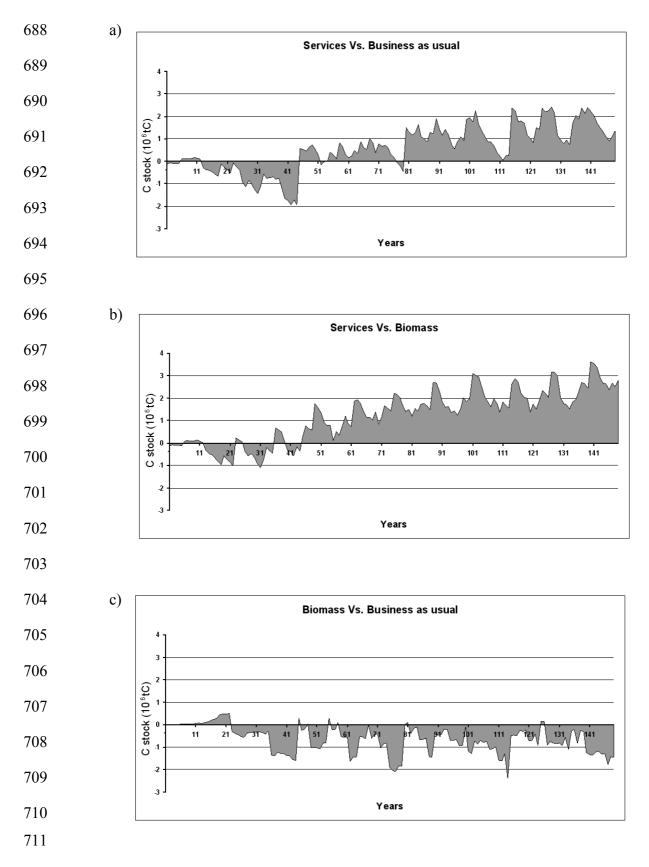


Table 1: Management regimens for the considered species used by the forest sector in Biscay.

7	1	3

	Initial density (trees/ha)	1 <sup>st</sup> Thinning		2 <sup>nd</sup> Thinning		3 <sup>rd</sup> Thinning		4 <sup>th</sup> Thinning		5 <sup>th</sup> Thinning		6 <sup>th</sup> Thinning		7 <sup>th</sup> Thinning		
Plantation		Year	Intensity (trees/ha)	Rotation period												
P. radiata	1600	9	600	13	400	18	200	23	140	х	х	х	X	х	х	35
P. nigra	1600	12	600	23	150	30	225	37	175	45	125	53	65	х	х	60
P. pinaster	1600	10	400	16	300	22	200	26	200	32	175	х	х	х	х	50
E. globulus	1600	х	х	х	х	х	х	х	х	х	х	х	х	х	х	13
Q. robur	1100	30	250	45	350	60	150	75	100	100	100	х	х	х	х	150
F. sylvatica	1600	12	200	25	300	40	300	55	250	70	150	85	150	100	100	120

714 Table 2: Mean difference in the C stock in living biomass among the three scenarios along the period

715 studied.

716

			Period			
- ·	0-25 years	26-50 years	51-80 years	81-110 years	111-150 years	
Scenarios	Mean difference (tC)					
Services Vs. Business as usual	-167606	-1039548	439478	1223918	1537539	
Services Vs. Biomass	-315877	-248060	1197352	1906328	2385439	
Biomass Vs. Business as usual	148271	-744353	-796474	-682410	-847899	

717